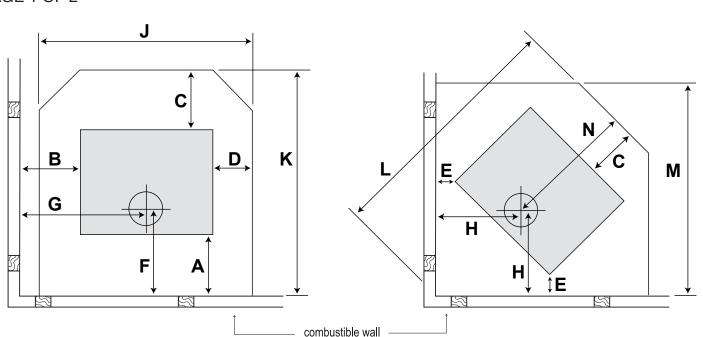


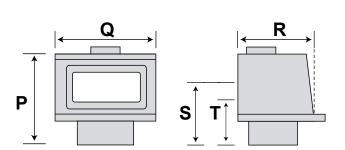
Effective NOVEMBER 2016

SPITFIRE FS 2006

MODEL: RURAL

FREESTANDING SPECIFICATIONS PAGE 1 OF 2





A = Rear wall to rear heat shield

B = Side wall to side edge of top plate

C = Door seal lip (fire box) to the front of the floor protector

E = Wall to rear corner of top plate

R = Rear to lower edge of door

S = Water booster outlet - left/right hand side

T = Water booster inlet – left/right hand side

All dimensions are in millimetres.

All dimensions are set as a minimum guide only.

Minimum clearance requirements to combustible with 1200mm Jayline MKII double skin flue shield

Α	В	С	D	E	F	G	Н	J	К	L	М	N	Р	Q	R	s	Т
100	250	300	131	50	257	574	392	909	826	1122	985	570	706	647	444	467	367

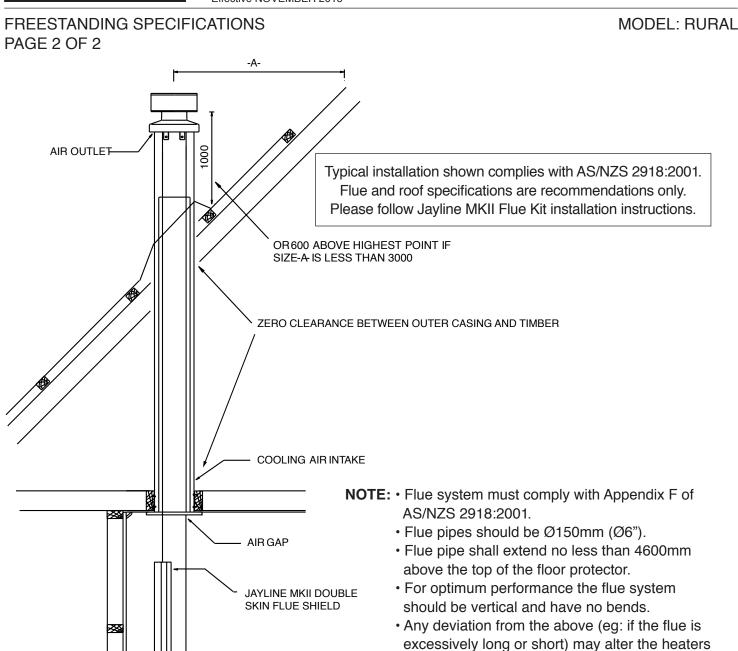
Water Heating Option	Floor Protector
Yes	Non insulated

IF INSTALLED IN ACCORDANCE WITH THESE SPECIFICATIONS THE HEATER COMPLIES WITH AS/NZS 2918:2001 including Appendix F. The minimum clearance to combustible may be reduced if the combustible walls are shielded with an approved non-combustible material. Details of suitable shielding materials and appropriate clearance reduction factors are present in Section 3 of AS/NZS 2918:2001.



Effective NOVEMBER 2016

SPITFIRE FS 2006



Jayline MKII double skin flue shield, tested on this unit, requires a 20mm gap between the top of the heater and the bottom of the shield

performance and nullify the Jayline warranty. If in doubt contact your Jayline supplier.

Floor protector specs – New Zealand minimum non insulated floor protector only.

A provision has been made at the rear of the pedestal for seismic restraint by bolting through the two holes provided.

IF INSTALLED IN ACCORDANCE WITH THESE SPECIFICATIONS THE HEATER COMPLIES WITH AS/NZS 2918:2001 including Appendix F.

20mm