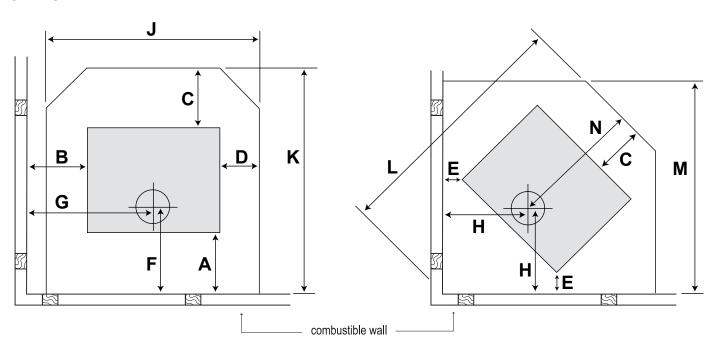
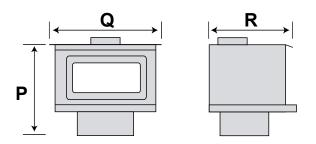
MODEL: CLEAN AIR

## FREESTANDING SPECIFICATIONS PAGE 1 OF 2





A = Rear wall to top of top plate

B = Side wall to side edge of top plate

C = Door seal lip (fire box) to the front of the floor protector

E = Wall to rear corner of top plate

All dimensions are in millimetres.

All dimensions are set as a minimum guide only.

Minimum clearance requirements to combustible with 1200mm Jayline MKII double skin flue shield

Α	В	С	D	E	F	G	н	J	К	L	М	N	Р	Q	R
200	340	300	89	120	356	705	488	900	926	1259	1070	569	625	730	509

Water Heating Option	Floor Protector	Emissions	Efficiency
No	Non insulated	1.37g/kg	66.4%

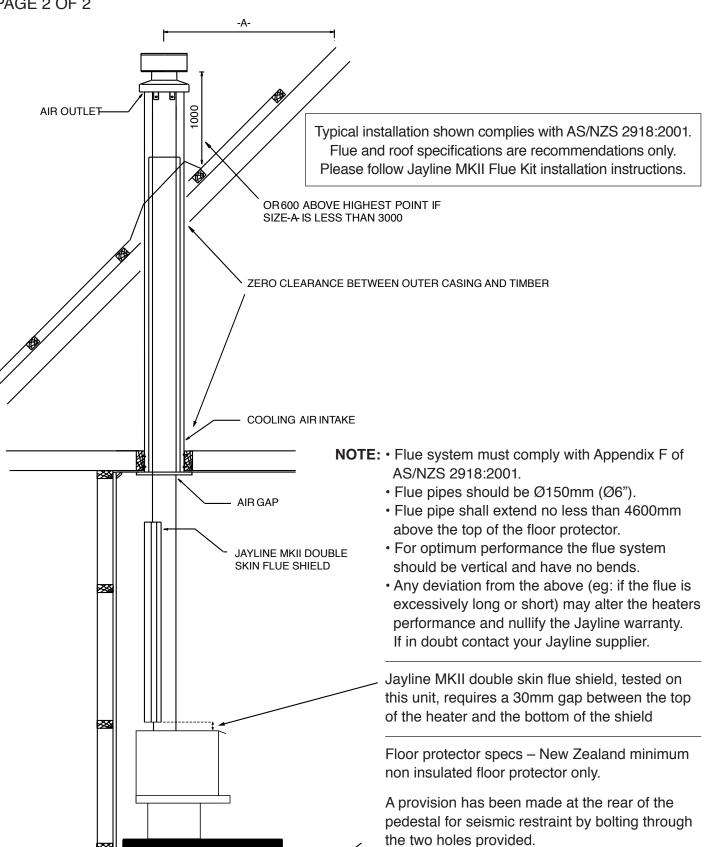
THIS MODEL HAS BEEN TESTED TO AS/NZS 2918:2001 AND IF INSTALLED IN ACCORDANCE WITH THESE SPECIFICATIONS THE HEATER COMPLIES WITH AS/NZS 2918:2001 including Appendix F. The minimum clearance to combustible may be reduced if the combustible walls are shielded with an approved non-combustible material. Details of suitable shielding materials and appropriate clearance reduction factors are present in Section 3 of AS/NZS 2918:2001.

## Clean Air Authorisation #N0025

MODEL: CLEAN AIR



## FREESTANDING SPECIFICATIONS PAGE 2 OF 2



IF INSTALLED IN ACCORDANCE WITH THESE SPECIFICATIONS THE HEATER COMPLIES WITH AS/NZS 2918:2001 including Appendix F.